
6 DRESSING UP

1 092.10 LISTEN AND MATCH THE CHARACTERS WITH THE CLOTHES. THEN, LISTEN AND JOIN IN.







COAT



TROUSERS



SHOES



JUMPER



SCARE

GIVE INSTRUCTIONS TO YOUR CLASSMATE. THEN, PLAY A MIME GAME.









2.11 LISTEN AND ANSWER THE QUESTIONS. THEN, SING THE SONG.





THE SPORTS CENTRE







AT HOME

AT THE PARK


CHOOSE CLOTHES AND DRAW A PICTURE. THEN, PLAY A GUESSING GAME.



1 0 2.12 LISTEN AND ANSWER THE QUESTIONS.



MAKE A TEXTILE DESIGN FOR YOUR SCARF.



3 GIVE INSTRUCTIONS TO YOUR CLASSMATE.

THERE ARE TWO CIRCLES IN THE YELLOW PART.



GRUMPS' NEW COAST

1 O THE STORY.


























C







1 NUMBER THE PICTURE SEQUENCE.





READ AND MATCH THE SENTENCES.

I'M WEARING A YELLOW SHIRT AND BLUE TROUSERS.

I'M WEARING A GREEN JUMPER AND BLUE TROUSERS

I'M WEARING AN ORANGE TRACKSUIT AND YELLOW TRAINERS.







LOOK AND TICK () THE CHART.

GET READY FOR SCHOOL!

				1	
	TAKE OFF				
•	PUT ON				

PLAY A MIMING GAME.

TAKE OFF YOUR SLIPPERS!



REVIEW

COMPLETE THE PICTURE DICTIONARY.



DRESS







SCARF



SLIPPERS



TRAINERS



UNIFORM

 \bigcirc TICK (\checkmark) OR CROSS (x) THE SENTENCES.



I'M WEARING GREEN TRAINERS.

I'M WEARING A BLUE SKIRT





COMPLETE YOUR PHONICS CHART. 🗐





REVIEW

2.15 LISTEN AND COLOUR THE SCHOOL UNIFORMS.



INVENT YOUR OWN SCHOOL UNIFORM.

THIS IS MY UNIFORM. I'M WEARING A GREEN TRACKSUIT WITH RED STARS.

